

Human Journals **Research Article** May 2016 Vol.:3, Issue:3 © All rights are reserved by Mr. S.R.Pawar et al.

A Review on Zika Virus



Mr. S.R.Pawar*, Mr. A.S.Karande, Dr.R.K.Nanda Dr.A.B.Thomas

Dr.D.Y.Patil Institute of Pharmaceutical Science and Research, Pimpri, Pune (Maharashtra) Rajarambapu College of Pharmacy Kasegaon-415404 Dist. Sangli (Maharashtra), India.

Submission:	29 April 2016
Accepted:	7 May 2016
Published:	25 May 2016





www.ijsrm.humanjournals.com

Keywords: Zika Virus, *Aedes* mosquitoes, Zika fever, Transmission, vaccine

ABSTRACT

Name of Zika virus comes from the Zika Forest of Uganda, from where this virus was first isolated in 1947. This Zika virus is a member of virus family Flaviviridae and the genus Flavivirus, transmitted by daytime-active Aedes mosquitoes, such as A. aegypti and A. albopictus. Zika virus is related to yellow fever, dengue, Japanese encephalitis, and West Nile virus. It is transmitted through Vector, Sexual and during pregnancy. Many governments have taken precaution for the tourist who are coming from the infected country. CDC has declared a specific guideline for tourist people also for pregnant women. In this article discussion about Zika virus, its transmission, precautions during travel, cause, preventive measures are given. Companies which are engaged in the production of vaccine are also enlisted. Countries which are not infected should adopt a various protecting measure to protect their people. Until the development of a vaccine, people should be aware of this virus and protect themselves from daytime active mosquito attack and should use the mosquito net or repellent.

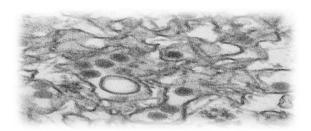
INTRODUCTION

Zika virus is a member of the virus family *Flaviviridae* and the genus *Flavivirus*, transmitted by daytime-active *Aedes* mosquitoes, such as *A. aegypti* and *A. albopictus*. Name comes from the Zika Forest of Uganda, from where this virus was first isolated in 1947.¹ Zika virus is related to yellow fever, dengue, Japanese encephalitis, and West Nile virus.² This infection is known as Zika fever, often causes no or only mild symptoms, similar to a mild form of dengue fever.² Since the 1950s, it has occurred within a narrow equatorial belt from Africa to Asia. The virus spread eastward across the Pacific Ocean between 2013 and 2014 to French Polynesia, New Caledonia, the Cook Islands, and Easter Island, and in 2015 to Mexico, Central America, the Caribbean, and South America, where the Zika outbreak has reached pandemic levels.⁴ As of 2016, the illness cannot be prevented by drugs or vaccines.³ In month of February 2016, there is evidence that Zika fever in pregnant women is associated with abnormal brain development in their fetuses through mother-to-child transmission of the virus, which may result in miscarriage or microcephaly ^{5.6.7}

VIROLOGY

The Zika virus belongs to Flaviviridae and the genus *Flavivirus* and is thus related to yellow fever, dengue, Japanese encephalitis, and West Nile viruses. *Flaviviridae* is a family of viruses. Humans and other mammals serve as natural hosts. They are primarily spread through arthropod vectors. The family gets its name from the Yellow Fever virus, the type virus of *Flaviviridae*; *flavus* means yellow in Latin.⁸ Zika virus is enveloped with structural, non-structural protein, icosahedral and has a nonsegmented, a single-stranded, positive-sense RNA genome. This virus is most closely related to the Spondweni virus and is one of two viruses in the Spondweni virus class ^{9,10.}The following image (image 1.1) show the structure of Zika Virus

Electron micrograph of Zika virus. Virus particles are 40 nm in diameter, with an outer envelope and a dense inner core (source: CDC)



(Image 1.1)

Virus classification Group: Group IV (+)ssRNA Family: Flaviviridae

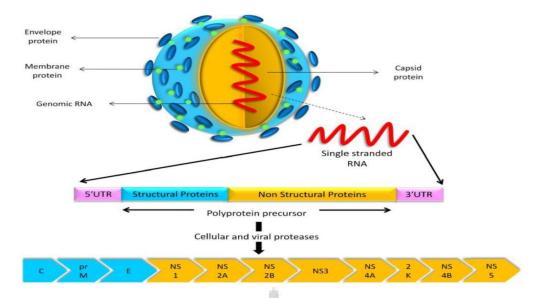
Genus: Flavivirus Species: Zika virus

There are two lineages of the Zika virus: the African lineage, and the Asian lineage.¹¹Phylogenetic studies indicate that the virus spreading in the America is most closely related to the Asian strain, which circulated in French Polynesia during the 2013 outbreak.^{11,12} The complete genome sequence of the Zika virus has been published.¹³Western Hemisphere Zika virus is found to be 89% identical to African genotypes.¹⁴

Structural Specification of Zika Virus.

Zika virus is enveloped and icosahedral and has a nonsegmented, a single-stranded, positivesense RNA genome. It is most closely related to the Spondweni virus^[42,43]

The Zika virus is a positive-sense single-stranded RNA molecule 10794 bases long ^[43].It contains two non-coding regions known as the 5' NCR and the 3' NCR. The open reading frame of the Zika virus is as follows: 5'-C-prM-E-NS1-NS2A-NS2B-NS3-NS4A-NS4B-NS5-3' and codes for a polyprotein that is subsequently cleaved into capsid (C), precursor membrane (prM), envelope (E), and non-structural proteins (NS). NS1, NS3, and NS5 are large, highly conserved proteins while the NS2A, NS2B, NS4A, and NS4B proteins are smaller, hydrophobic proteins. The structure of ZIKA follows that of other flaviviruses. It contains a nucleocapsid approximately 25-30nm in diameter surrounded by a host-membrane derived lipid bilayer that contains envelope proteins E and M. The virion is approximately 40nm in diameter with surface projections that measure roughly 5-10nm. ^[44]



(Image 1.2) The detailed structure of ZIKA virus ^[42]

TRANSMISSION:

The vertebrate hosts of this virus were primarily monkeys in a so-called enzootic - mosquitomonkey-mosquito cycle, with only occasional transmission to humans. Infrequently, other arboviruses have become established as a human disease and spread in a mosquito-humanmosquito cycle, like the yellow fever virus and the dengue fever virus and the chikungunya virus

VECTOR:

The Zika virus is transmitted by daytime-active mosquitoes as its vector. It is primarily transmitted by the female Aedes aegypti.¹⁶ other variety of arboreal mosquito species are the Aedes genus, such as A. africanus, A. apicoargenteus, A. furcifer, A. hensilli, A. *luteocephalus* and *A. vittatus*.¹⁷ Transmission by *A. albopictus*, the tiger mosquito, was reported from a 2007 urban outbreak in Gabon where it had newly invaded the country and become the primary vector for the concomitant chikungunya and dengue virus outbreaks.¹⁸ There is concern for autochthonous infections in urban areas of European countries infested by A. albopictus because the first two cases of laboratory-confirmed Zika virus infections imported into Italy were reported from viremic travelers returning from French Polynesia.¹⁹

Sexual transmission:

In February 2016, there are three reported cases indicating that Zika virus could possibly be sexually transmitted.²⁰ The ZIKA natural transmission cycle involves mosquitoes, especially *Aedes spp.*²¹ But perinatal transmission and potential risk for transfusion-transmitted ZIKA infections have also been demonstrated ^{22,23}

During pregnancy:

Zika virus RNA was detected in the amniotic fluid of two pregnant women whose fetuses had microcephaly, indicating that the virus had crossed the placenta and could have caused a mother-to-child infection²⁴

Vaccine Developed:

Effective vaccines exist for several flaviviruses. Vaccines for yellow fever virus, Japanese encephalitis, and tick-borne encephalitis were introduced in the 1930s while the vaccine for dengue fever only became available for use in the mid-2010s.^{25,26,27}An Indian company, Bharat Biotech International, reported in early February 2016 that it was working on vaccines for the Zika virus.²⁸ The company claimed that it had two vaccine candidates, one live and other a recombinant type. It also had filed a global patent in June 2015 for its vaccine that is to be called as the Zikavac.²⁹

Geographical virus transmission:

Virus isolation in monkeys and mosquitoes, 1947:

This virus was first isolated in April 1947 from a rhesus macaque monkey that had been placed in a cage in the Zika Forest of Uganda, near Lake Victoria, by the scientists of the Yellow Fever Research Institute.³⁰

The following image (image 1.3) from CDC shows distribution of Zika virus all over the world

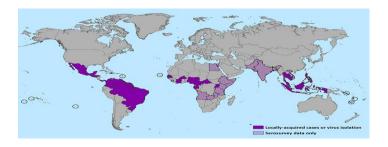


Image1.3

First evidence of human infection, 1952:

Zika virus had been known to infect humans from the results of serological surveys in Uganda and Nigeria. A serosurvey of 84 people of all ages showed 50 had antibodies, with all above 40 years of age being immune.³¹A 1952 research study conducted in India had shown a "significant number" of Indians tested for Zika had exhibited an immune response to the virus, suggesting it had long been widespread within human populations.³²Spread in equatorial Africa and to Asia, 1951–1981 there were only 14 confirmed human cases of Zika virus infection from Africa and Southeast Asia.³³

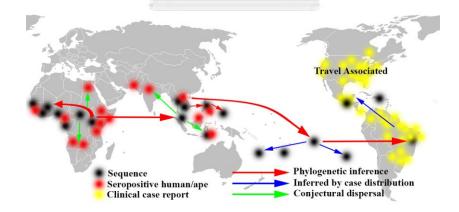


Image 1.3 Shows the transfer of Zika virus all over the world

Image 1.4

Action taken by many countries for Zika virus

January 2016, the U.S. Centers for Disease Control and Prevention (CDC) issued travel guidance on affected countries, including the use of enhanced precautions, and guidelines for pregnant women including considering postponing travel.^{34,35} Other government agencies soon issued

similar travel warnings,^{36,37,38} While Colombia, the Dominican Republic, Ecuador, El Salvador, and Jamaica advised women to postpone getting pregnant until more is known about the risks.^{37,39}

PREVENTIVE MEASURE FOR ZIKA VIRUS

1) Wear long-sleeved shirts and long pants.

2) Stay in places with air conditioning or that use window and door screens to keep mosquitoes outside.

3) Sleep under a mosquito bed net if you are overseas or outside and are not able to protect yourself from mosquito bites.

Baby or child:

Do not use insect repellent on babies younger than 2 months of age.

Dress your child in clothing that covers arms and legs. Cover crib, stroller, and baby carrier with mosquito netting.

Do not apply insect repellent onto a child's hands, eyes, mouth, and cut or irritated skin.

Adults:

Spray insect repellent onto your hands and then apply to a child's face.

Treat clothing and gear with permethrin or purchase permethrin-treated items.

Treated clothing remains protective after multiples of washings. See product information to learn how long the protection will last. If treating items yourself, follow the product instructions carefully.^{40.41.}

RESULT

From above data, we can conclude that Zika virus is traveling in many parts of world. Zika virus is transmitted by daytime-active mosquitoes as its vector which are *Aedes aegypti*. It is transmitted through Vector, Sexual and during pregnancy from mother to child. Many governments have taken precaution about traveling people from the infected country. CDC has declared a specific guideline for tourists and pregnant women.

Citation: Mr. S.R.Pawar et al. Ijsrm.Human, 2016; Vol. 3 (3): 25-34.

CONCLUSION

From the above information, it is understood that Zika virus is transmitted by daytime-active mosquitoes as its vector. This virus can transmit from sexual contact, mother to child transfer having an effect on the child. The new vaccine is under development by company. Until the development of a vaccine and its approval to vaccinate people, everyone should be aware of this virus and protect themselves from daytime active mosquito using the mosquito net or repellent.

REFERENCES

1. ATCC Product Sheet Zika virus (ATCC[®] VR84TM) Original Source: Blood from experimental forest sentinel rhesus monkey, Uganda, 1947Retrieved 4 February2016.

2. Zika virus infection. ecdc.europa.eu. European Centre for Disease Protection and Control Retrieved 18 January 2016

 "Symptoms, Diagnosis, & Treatment". Zika Virus. DVBD, NCEZID, Centers for Disease Control and Prevention
Chastain, Mary (30 January 2016)."National Institutes of Health: Zika Virus Is a Pandemic'". Breitbart.Retrieved 13 February 2016

5. Martines, Roosecelis Brasil; Bhatnagar, Julu; Keating, M. Kelly; Silva- . Flannery, Luciana; Muehlenbachs, Atis; Gary, Joy; Goldsmith, Cynthia; Hale, Gillian; Ritter, Jana (2016). "Notes from the Field : Evidence of Zika Virus Infection in Brain and Placental Tissues from Two Congenitally Infected Newborns and Two Fetal Losses - Brazil, 2015

6. Oliveira Melo, A. S.; Malinger, G.; Ximenes, R.; Szejnfeld, P. O.; Alves Sampaio, S.; Bispo de Filippis, A. M. (2016-01-01). "Zika virus intrauterine infection causes fetal brain abnormality and microcephaly: tip of the iceberg?". Ultrasound in Obstetrics & Gynecology 47.

7. Mlakar, Jernej; Korva, Misa; Tul, Nataša; Popović, Mara; Poljšak-Prijatelj, Mateja; Mraz, Jerica; Kolenc, Marko; Resman Rus, Katarina; Vesnaver Vipotnik, Tina (2016-02-10). "Zika Virus Associated with Microcephaly". New England Journal of Medicine 0: null.doi:10.1056/NEJMoa1600651. ISSN 0028-4793. PMID 26862926.

8. "Flaviviridae". Microbe Wiki. Retrieved July 22, 2008.

9. Knipe, David M.; Howley, Peter M. (2007). Fields' Virology (5th ed.). Lippincott Williams & Wilkins. pp. 1156, 1199. ISBN 978-0-7817-6060-7.

10. Faye, Oumar; Freire, Caio C. M.; Iamarino, Atila; Faye, Ousmane; de Oliveira, Juliana Velasco C.; Diallo, Mawlouth; Zanotto, Paolo M. A.; Sall, Amadou Alpha; Bird, Brian (9 January 2014). "Molecular Evolution of Zika Virus during Its Emergence in the 20th Century". PLoS Neglected Tropical Diseases 8 (1): e2636.doi:10.1371/journal.pntd.0002636. PMC 3888466. PMID 24421913.

11. Enfissi, Antoine; Codrington, John; Roosblad, Jimmy; Kazanji, Mirdad; Rousset, Dominique (16 January 2016). "Zika virus genome from the Americas". Lancet 387(10015): 227–8. doi:10.1016/S0140-6736(16)00003-9. PMID 26775124.

12. Zanluca, C.; de Melo, V. C.; Mosimann, A. L.; Dos Santos, G. I.; Dos Santos, C. N.; Luz, K. (June 2015). "First report of autochthonous transmission of Zika virus in Brazil.".Memorias do Instituto Oswaldo Cruz 110 (4): 569–72. doi:10.1590/0074-02760150192.PMC 4501423. PMID 26061233.

13. Kuno, G.; lChang, G.-J. J. (1 January 2007). "Full-length sequencing and genomic characterization of Bagaza, Kedougou, and Zika viruses". Archives of Virology 152 (4): 687–696. doi:10.1007/s00705-006-0903-z. PMID 17195954.

14. Lanciotti, Robert S.; Lambert, Amy J.; Holodniy, Mark; Saavedra, Sonia; Signor, Leticia del Carmen Castillo (2016). "Phylogeny of Zika Virus in Western Hemisphere, 2015". Emerging Infectious Diseases 22 (5). doi:10.3201/eid2205.160065. Retrieved25 February 2016.

15. Fauci, Anthony S.; Morens, David M. (14 January 2016). "Zika Virus in the Americas – Yet Another Arbovirus Threat". New England Journal of Medicine 374 (2): 160113142101009. doi: 10.1056 /NEJMp 1600297. PMID 26761185.

16. Dengue and the Aedes aegypti mosquito CDC Dengue Branch, San Juan, PR, 2 February 2012, 2 pages

17. Hayes, E. B. (2009). "Zika Virus Outside Africa". Emerging Infectious Diseases15 (9): 13450. doi:10.3201/eid1509.090442. PMC 2819875. PMID 19788800

18. Gilda Grard, Mélanie Caron, Illich Manfred Mombo, Dieudonné Nkoghe, Statiana Mboui Ondo, Davy Jiolle, Didier Fontenille, Christophe Paupy, Eric Maurice Leroy Zika virus in Gabon (Central Africa) – 2007: A new threat from Aedes albopictus? PLOS Neglected Tropical Diseases 6 February 2014;8(2):e2681. doi: 10.1371/journal.pntd.0002681

19. Zammarchi L., Stella G., Mantella A., Bartolozzi D., Tappe D., Günther S., Oestereich L., Cadar D., Muñoz-Fontela C., Bartoloni A., Schmidt-Chanasit J. "Zika virus infections imported to Italy: clinical, immunological and virological findings, and public health implications" Journal of Clinical Virology February 2015;63:32-5.

20. Alexandra M. Oster, John T. Brooks, Jo Ellen Stryker, et al. "Interim Guidelines for Prevention of Sexual Transmission of Zika Virus — United States, 2016", Morbity and Mortality Weekly Report 2016;65(Early Release 5 February 2016): 1–2

21. Hayes EB. Zika virus outside Africa. Emerg Infect Dis. 2009;15:1347–50.

22. Besnard M, Lastère S, Teissier A, Cao-Lormeau VM, Musso D. Evidence of perinatal transmission of Zika virus, French Polynesia, December 2013 and February. Euro Surveill. 2014;19:20751 [cited 2014 Dec 17]. http://www.eurosurveillance.org/ViewArticle.aspx?ArticleId=20751

23. Musso D, Nhan T, Robin E, Roche C, Bierlaire D, Zizou K, et al. Potential for Zika virus transmission through blood transfusion demonstrated during an outbreak in French Polynesia, November 2013 to February 2014. Euro Surveill. 2014;19:20771.

24. Schuler-Faccini L, Ribeiro EM, Feitosa IM, Horovitz DD, Cavalcanti DP, Pessoa A, Doriqui MJ, Neri JI, Neto JM, Wanderley HY, Cernach M, El-Husny AS, Pone MV, Serao CL, Sanseverino MT (2016). "Possible Association Between Zika Virus Infection and Microcephaly – Brazil, 2015". MMWR Morb. Mortal. Wkly. Rep. 65 (3): 59–62.doi:10.15585/mmwr.mm6503e2. PMID 26820244.

25. "WHO – Dengue vaccine research". World Health Organization.

26. Bennett, John E.; Dolin, Raphael; Blaser, Martin J. (2014). Principles and Practice of Infectious Diseases. Elsevier Health Sciences. p. 1881. ISBN 978-1-4557-4801-3.

27. Maron, Dina Fine. "First Dengue Fever Vaccine Gets Green Light in 3 Countries". Scientific American. Retrieved 28 January 2016.

28. Bagla, Pallava (7 February 2016). "How Bharat Biotech Made Its Breakthrough In Developing A Vaccine For Zika Virus". Huffington Post (New Delhi). PTI. Retrieved9 February 2016

29. "Zika vaccine". timesofindia.com. 2016-02-03. Retrieved 2016-02-09.

30. . "Zika's long, strange trip into the limelight". Science. American Association for the Advancement of Science. Retrieved 10 February 2011

31. Dick, G. W. A.; Kitchen, S. F.; Haddow, A. J. (1 September 1952). "Zika virus. I. Isolations and serological specificity". Transactions of the Royal Society of Tropical Medicine and Hygiene 46 (5): 509–520. doi:10.1016/0035-9203(52)90042-4.PMID 12995440.

32. Justin Rowlatt (2 February 2016). "Why Asia should worry about Zika too—BBC News". BBC News. Retrieved 2 February 2016.

33. Ramzy, Austin (10 February 2016). "Experts Study Zika's Path From First Outbreak in Pacific". The New York Times (Hong Kong). Retrieved 12 February 2016

Citation: Mr. S.R.Pawar et al. Ijsrm.Human, 2016; Vol. 3 (3): 25-34.

34. "Zika Virus in the Caribbean". Travelers' Health: Travel Notices. Centers for Disease Control and Prevention. 15 January 2016.

35. Petersen, Emily E.; Staples, J. Erin; Meaney-Delman, Dana; Fischer, Marc; Ellington, Sascha R.; Callaghan, William M.; Jamieson, Denise J. (2016). "Interim Guidelines for Pregnant Women During a Zika Virus Outbreak – United States, 2016". Morbidity and Mortality Weekly Report 65 (2): 30–33. doi: 10.15585 /mmwr.mm 6502e1.PMID 26796813.

36. "Zika virus: Advice for those planning to travel to outbreak areas". ITV News. 22 January 2016. Retrieved 24 January 2016.

37. "Pregnant Irish women warned over Zika virus in central and South America".RTE. 22 January 2016. Retrieved 23 January 2016.

38. "Zika: Olympics plans announced by Rio authorities". BBC. 24 January 2016. Retrieved 24 January 2016. The Rio de Janeiro authorities have announced plans to prevent the spread of the Zika virus during the Olympic Games later this year. ... The US, Canada and EU health agencies have issued warnings saying pregnant women should avoid travelling to Brazil and other countries in the Americas which have registered cases of Zika.

39. "Zika virus triggers pregnancy delay calls". BBC. 23 January 2016. Retrieved23 January 2016

40. CDC Guideline provided for protection from zika virus .

41. Internet Wikipedia.

42. Knipe, David M.; Howley, Peter M.; Fields' Virolog; Lippincott Williams & Wilkins; 2007; 5th ed.; pp. 1156, 1199.

43. Faye, Oumar; Freire, Caio C. M.; Iamarino, Atila; Faye, Ousmane; de Oliveira, Juliana Velasco C.; Diallo, Mawlouth; Zanotto, Paolo M. A.; Sall, Amadou Alpha; Bird, Brian (9 January 2014). "Molecular Evolution of Zika Virus during Its Emergence in the 20th Century"

44. Various; Etymologia: Zika Virus; Emerging Infectious Diseases; 2014; 20(6); 1090.

